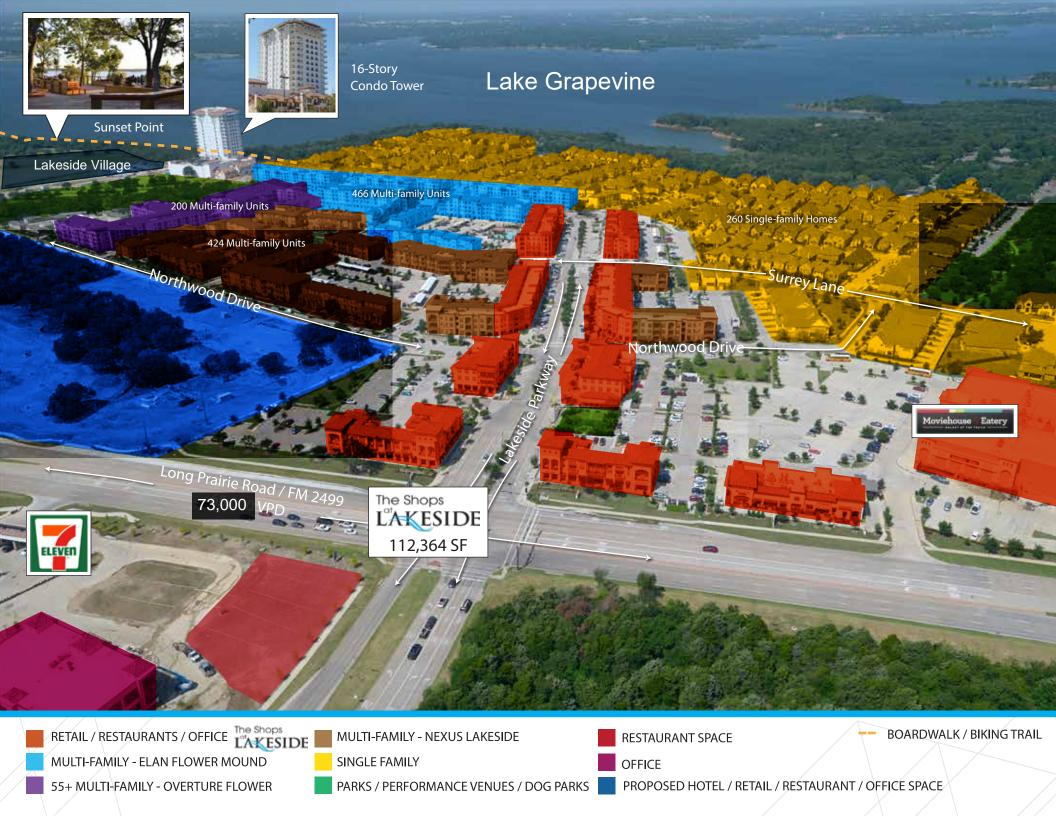


The Shops LAKESIDE

2400 Lakeside Parkway / (Lakeside @ FM 2499) / Flower Mound, TX 75022

LakesideDFW.com

Robert M Luleff
Broker/Owner
214-533-2600
citycommercialrealty.com
rluleff@citycommercialrealty.com





PHASE 1

(96,819 sq. ft.)

- 1. Egg Farm Cafe
- 2. Sugaring NYC
- 3. 1845 Restaurant
- 4. Epic Gelato
- 5. Majestic Nail Spa
- Rush Bowls
- 7. Martinizing Dry Cleaning
- 8. Hanaya Hibachi & Sushi

- 9. Lakeside Donuts
- 10. Del Campo Empanada's
- 11. Starbucks
- 12. Moviehouse & Eatery
- 13. Mio Nonno Italian Trattoria
- 14. Craft Pies Pizza Co.
- 15. House of Mo Boutique
- 16. Bloom Around Flower Shop

- 17. In The Box Pack & Ship
- Mobile Kangaroo
- 19. Lakeside Barber & Company
- 20. Briesly's Boutique
- Engel & Völkers
- Nexus Lakeside Leasing Office
- 23. Lakeside Urban Grocery
- 24. Mena's Tex Mex Cantina

- City Chiro Sports Center
- Available 1,129 S.F.
- Crystal Flower
- State Farm
- Amber Michelle Salon

Urban Vybe Yoga

RESULTS Center

- Cadence Cyclery
- 36. Personal Eyes Vision Care 37. CLINK Wine Bar + Bites
 - 38. AshJenn Signature Desserts

33. The Tavern at Lakeside

39. Med Spa of Flower Mound

35. Trailhead Running Supply

PHASE 2

40. Elan Flower Mound Office

- 41. Available 3,000 5,700 sq. ft.
- Ramen Akira
 - 43. Century 21 Judge Fite Company 44. Edward Jones Investments
 - 45. Compass Realty-The Sharma Group
 - 46. The Law Office of Christopher J. Sullivan, PLLC
 - 47. Edge Team Technology
 - 48. 7 Eleven

(41,245 sq. ft.)

10-Minutes

Population 139,108 5 Year Growth 9.2% 68.4% White Black 8.1% Hispanic 16.8% Other 20.4% Households 51.774 5 Year Growth 9.2% Married (No Children) 45.2% Married (Family) 34.9% Avg Household Income \$129,906 Income \$100K+ 48.1% Avg Household Size 2.68 Avg Age 36.8 College Educated 59.8% 7,148 **Businesses**

20-Minutes

100,211

Employees

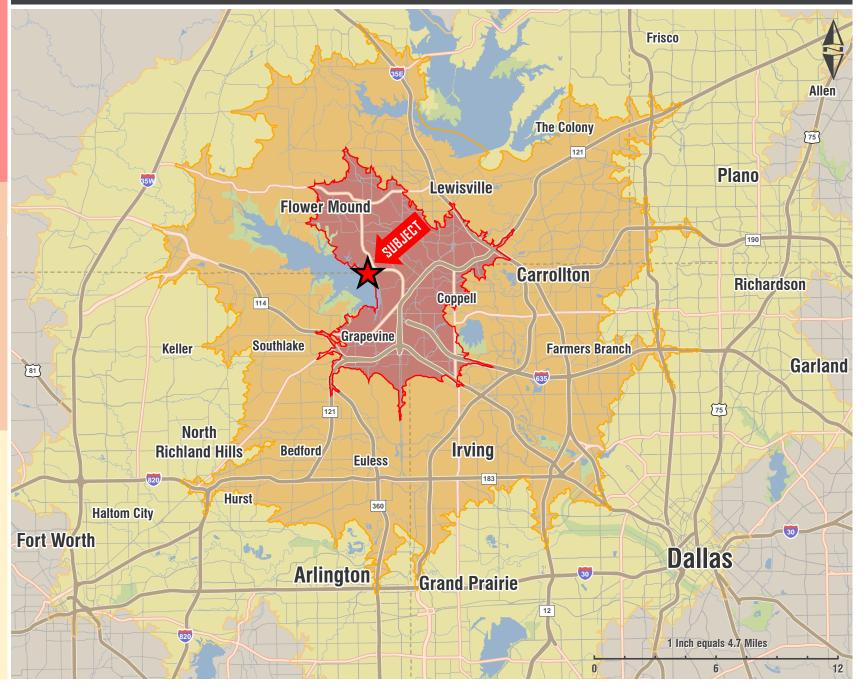
1,080,588 **Population** 5 Year Growth 7.6% 61.8% White Black 11.1% 26.2% Hispanic Other 23.0% Households 420.145 7.5% 5 Year Growth Married (No Children) 38.3% Married (Family) 37.8% Avg Household Income \$113,350 Income \$100K+ 38.7% Avg Household Size 2.56 Avg Age 37.2 College Educated 50.5% **Businesses** 51.111 680.725 **Employees**

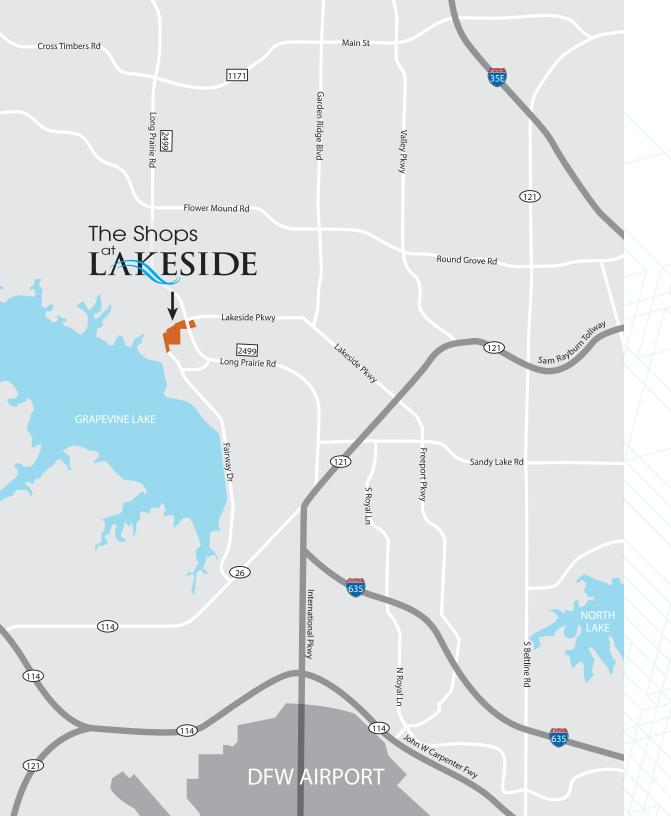
30-Minutes

Population 3.554.084 5 Year Growth 7.5% White 61.3% Black 13.1% 29.4% Hispanic Other 21.5% 1,338,816 Households 5 Year Growth 7.4% Married (No Children) 38.2% Married (Family) 36.2% Avg Household Income \$107,888 Income \$100K+ 36.4% Avg Household Size 2.62 Ava Aae 36.4 College Educated 47.6% **Businesses** 167.061 **Employees** 2,092,611

THE PIAZZA AT LAKESIDE VILLAGE

Drivetime Analysis







LAKESIDE COMMUNITIES WITHIN WALKING DISTANCE

Nexus Lakeside – 424 apartment homes
Elan Flower Mound – 466 apartment homes
Single Family Homes – 260 single family homes
Lakeside Tower – 52 luxury condominiums
Overture Flower Mound - 200 active adult homes
TOTAL = 1,402

Flower Mound

Population = 76,681

10-Minute Drive Time

Household Income = \$134,622

Traffic Counts at FM 2499 / Lakeside Parkway 73,000 / VPD

